Example for fullpage floats

Herbert Voß

April 3, 2019

Contents

1	Heading on Level 1 (section)			1	
	1.1	Heading on Level 2 (subsection)		2	
		1.1.1	Heading on Level 3		
			(subsubsection)	2	
2	Lists				
	2.1	Example for list (itemize)		2 2	
		2.1.1	Example for list		
			(4*itemize)	2	
	2.2	Examp	ole for list (enumerate) .	2	
		2.2.1	Example for list		
			(4*enumerate)	3	
	2.3	Example for list (description) .		3	
		2.3.1	Example for list (4*de-		
			scription)	3	
		sub-default2s2c			
3	File	sub-def	ault2s2c	3	
3 4			ault2s2c n Level 1 (section)	3 3	
		ding or			
	Hea	ding or	n Level 1 (section) ng on Level 2 (subsection)	3	
	Hea	ding o i Headii	n Level 1 (section) ng on Level 2 (subsection)	3	
	Hea	ding or Headin 4.1.1	n Level 1 (section) ng on Level 2 (subsection) Heading on Level 3	3 4	
4	Hea 4.1	ding or Headin 4.1.1 s	n Level 1 (section) ng on Level 2 (subsection) Heading on Level 3 (subsubsection)	3 4 4	
4	Hea 4.1 List	ding or Headin 4.1.1 s	n Level 1 (section) ng on Level 2 (subsection) Heading on Level 3 (subsubsection)	3 4 4 5	
4	Hea 4.1 List	ding or Headin 4.1.1 s Examp	n Level 1 (section) ng on Level 2 (subsection) Heading on Level 3 (subsubsection) ble for list (itemize) Example for list	3 4 4 5	
4	Hea 4.1 List	ding or Headin 4.1.1 s Examp 5.1.1	n Level 1 (section) ng on Level 2 (subsection) Heading on Level 3 (subsubsection)	3 4 4 5 5	
4	Hea 4.1 List: 5.1	ding or Headin 4.1.1 s Examp 5.1.1	n Level 1 (section) ng on Level 2 (subsection) Heading on Level 3 (subsubsection) Dele for list (itemize) Example for list (4*itemize)	3 4 4 5 5 5	
4	Hea 4.1 List: 5.1	ding or Headin 4.1.1 s Examp 5.1.1 Examp	n Level 1 (section) ng on Level 2 (subsection) Heading on Level 3 (subsubsection) ble for list (itemize) Example for list (4*itemize) ble for list (enumerate) .	3 4 4 5 5 5	

	5.3	Example for list (description) .		5
		5.3.1	Example for list (4*de-	
			scription)	5
6	Heading on Level 1 (section)			
	6.1	Heading on Level 2 (subsection)		7
		6.1.1	Heading on Level 3	
			(subsubsection)	7
7	Lists			
	7.1	Examp	le for list (itemize)	7
		7.1.1	Example for list	
			(4*itemize)	7
	7.2	Example for list (enumerate) .		8
		7.2.1	Example for list	
			(4*enumerate)	8
	7.3	Examp	le for list (description) .	8
		7.3.1	Example for list (4*de-	
			scription)	8

1 Heading on Level 1 (section)

Hello, here is some text without a meaning. This text should show what a printed text will look like at this place. If you read this text, you will get no information. Really? Is there no information? Is there a difference between this text and some nonsense like "Huardest gefburn"? Kjift - not at all! A blind text like this gives you information about the selected font, how the letters are written and an impression of the look. This text should contain all letters 5 of the alphabet and it should be written in of the original language. There is no need for special content, but the length of words should match the language.

1.1 Heading on Level 2 (subsection)

Hello, here is some text without a meaning. This text should show what a printed text will look like at this place. If you read this text, you will get no information. Really? Is there no information? Is there a difference between this text and some nonsense like "Huardest gefburn"? Kjift – not at all! A blind text like this gives you information about the selected font, how the letters are written and an impression of the look. This text should contain all letters of the alphabet and it should be written in of the original language. There is no need for special content, but the length of words should match the language.

1.1.1 Heading on Level 3 (subsubsection)

Hello, here is some text without a meaning. This text should show what a printed text will look like at this place. If you read this text, you will get no information. Really? Is there no information? Is there a difference between this text and some nonsense like "Huardest gefburn"? Kjift – not at all! A blind text like this gives you information about the selected font, how the letters are written and an impression of the look. This text should contain all letters of the alphabet and it should be written in of the original language. There is no need for special content, but the length of words should match the language.

Heading on Level 4 (paragraph) Hello, here is some text without a meaning. This text should show what a printed text will look like at this place. If you read this text, you will get no information. Really? Is there no information? Is there a difference between this text and some nonsense like "Huardest gefburn"? Kjift – not at all! A blind text like this gives you information about the selected font, how the letters are written and an impression of the look. This text should contain all letters of the alphabet and it should be written in of the original language. There is no need for special content, but the length of words should match the language.

2 Lists

2.1 Example for list (itemize)

- First item in a list
- Second item in a list
- Third item in a list
- Fourth item in a list
- Fifth item in a list

2.1.1 Example for list (4*itemize)

- · First item in a list
 - First item in a list
 - * First item in a list
 - · First item in a list
 - · Second item in a list
 - * Second item in a list
 - Second item in a list
- Second item in a list

2.2 Example for list (enumerate)

- 1. First item in a list
- 2. Second item in a list
- 3. Third item in a list
- 4. Fourth item in a list
- 5. Fifth item in a list

2.2.1 Example for list (4*enumerate)

- 1. First item in a list
 - a) First item in a list
 - i. First item in a list
 - A. First item in a list
 - B. Second item in a list
 - ii. Second item in a list
 - b) Second item in a list
- 2. Second item in a list

2.3 Example for list (description)

First item in a list

Second item in a list

Third item in a list

Fourth item in a list

Fifth item in a list

2.3.1 Example for list (4*description)

First item in a list

First item in a list

First item in a list

First item in a list

Second item in a list

Second item in a list

Second item in a list

Second item in a list

3 File sub-default2s2c

The multi images~\vref{sub:demo0} has a caption
 ~\vpageref{sub:demo0-cap} and the
subimage~~\vref{sub:demo1} has a caption~\
 vpageref{sub:demo1}.

The multi images 2 on the following page has a caption on the current page and the subimage 1b on the following page has a caption on the next page.

\captionsetup[sub]{singlelinecheck} \hvFloat[fullpage,capPos=l,objectFrame,subFloat] +{figure}{}[Short main caption of the objects] % main short lsi entry {The main caption of a ''fullpage'' object, which follows on the left or right column. This can be an even or odd page. And some more text whch has no real meaning because it fills only the space for a long caption.}% main caption {sub:demo0}% +{}{\includegraphics[width=\linewidth]{CTAN}}% [Short caption B]% {A Caption B of a ''fullpage'' sub object.}% subcaption {}% +{}{\includegraphics[width=\linewidth]{CTAN}}% {A Caption C of a ''fullpage'' object, which follows on the left or right column.}%

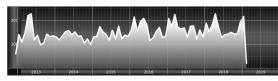
- {sub:demo1}
- +{}{\includegraphics[width=**linewidth**]{CTAN}}% {A Caption D of a ''fullpage'' object}% {sub:demo2}
- +{}{\includegraphics[width=**linewidth**]{CTAN}}% {A Caption E of a ''fullpage'' object}% {sub:demo3}

Float subfloat

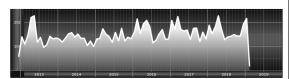
4 Heading on Level 1 (section)

Hello, here is some text without a meaning. This text should show what a printed text will look like at this place. If you read this text,

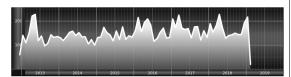
Figure 1: The main caption of a "fullpage" object, which follows on the left or right column. This can be an even or odd page. And some more text which has no real meaning because it fills only the space for a long caption.



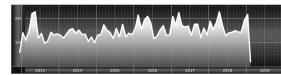
(a) A Caption B of a "fullpage" sub object.



(b) A Caption C of a "fullpage" object, which follows on the left or right column.



(c) A Caption D of a "fullpage" object



(d) A Caption E of a "fullpage" object

you will get no information. Really? Is there no information? Is there a difference between this text and some nonsense like "Huardest gefburn"? Kjift – not at all! A blind text like this gives you information about the selected font, how the letters are written and an impression of the look. This text should contain all letters of the alphabet and it should be written in of the original language. There is no need for special content, but the length of words should match the language.

4.1 Heading on Level 2 (subsection)

Hello, here is some text without a meaning. This text should show what a printed text will look like at this place. If you read this text, you will get no information. Really? Is there no information? Is there a difference between this text and some nonsense like "Huardest gefburn"? Kjift – not at all! A blind text like this gives you information about the selected font, how the letters are written and an impression of the look. This text should contain all letters of the alphabet and it should be written in of the original language. There is no need for special content, but the length of words should match the language.

4.1.1 Heading on Level 3 (subsubsection)

Hello, here is some text without a meaning. This text should show what a printed text will look like at this place. If you read this text, you will get no information. Really? Is there no information? Is there a difference between this text and some nonsense like "Huardest gefburn"? Kjift – not at all! A blind text like this gives you information about the selected font, how the letters are written and an impression of the look. This text should contain all letters of the alphabet and it should be written in of the original language. There is no need for special content, but the length of words should match the language.

Heading on Level 4 (paragraph) Hello, here is some text without a meaning. This text should show what a printed text will look like at this place. If you read this text, you will get no information. Really? Is there no information? Is there a difference between this text and some nonsense like "Huardest gefburn"? Kjift – not at all! A blind text like this gives you information about the selected font, how the letters are written and an impression of the look. This text should contain all letters of the alphabet and it should be written in of the original language. There is no need for special content, but the length of words should match the language.

5 Lists

5.1 Example for list (itemize)

- First item in a list
- Second item in a list
- Third item in a list
- Fourth item in a list
- Fifth item in a list

5.1.1 Example for list (4*itemize)

- First item in a list
 - First item in a list
 - * First item in a list
 - $\cdot\,$ First item in a list
 - $\cdot\,$ Second item in a list
 - * Second item in a list
 - Second item in a list
- Second item in a list

5.2 Example for list (enumerate)

- 1. First item in a list
- 2. Second item in a list
- 3. Third item in a list
- 4. Fourth item in a list
- 5. Fifth item in a list

5.2.1 Example for list (4*enumerate)

- 1. First item in a list
 - a) First item in a list
 - i. First item in a list
 - A. First item in a list
 - B. Second item in a list
 - ii. Second item in a list
 - b) Second item in a list
- 2. Second item in a list

5.3 Example for list (description)

- First item in a list
- **Second** item in a list
- Third item in a list
- **Fourth** item in a list
- Fifth item in a list

5.3.1 Example for list (4*description)

First item in a list

First item in a list First item in a list First item in a list Second item in a list Second item in a list Second item in a list

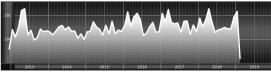
```
Second item in a list
\captionsetup[sub]{singlelinecheck}
\hvFloat[fullpage,capPos=l,objectFrame,subFloat]
 +{figure}{}[Short main caption of the objects]
      % main short lsi entry
  {The main caption of a ''fullpage'' object,
       which follows on the left or
        right column. This can be an even or odd
             page. And some more text which has
            no
       real meaning because it fills only the
            space for a long caption.}% main
            caption
  {sub:demo4}%
 +{}{\includegraphics[width=\linewidth]{CTAN}}%
  [Short caption B]%
  {A Caption B of a ''fullpage'' sub object.}%
        subcaption
  {}%
 +{}{\includegraphics[width=\linewidth]{CTAN}}%
  {A Caption C of a ''fullpage'' object, which
       follows on the left or right column.}%
  {sub:demo5}
 +{}{\includegraphics[width=\linewidth]{CTAN}}%
  {A Caption D of a ''fullpage'' object}%
  {sub:demo2}
 +{}{\includegraphics[width=\linewidth]{CTAN}}%
  {A Caption E of a ''fullpage'' object}%
  {sub:demo6}
```

Float subfloat

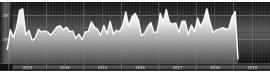
6 Heading on Level 1 (section)

Hello, here is some text without a meaning. This text should show what a printed text will look like at this place. If you read this text, you will get no information. Really? Is there

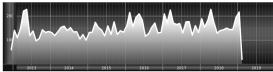
Figure 3: The main caption of a "fullpage" object, which follows on the left or right column. This can be an even or odd page. And some more text which has no real meaning because it fills only the space for a long caption.



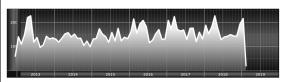
(a) A Caption B of a "fullpage" sub object.



(b) A Caption C of a "fullpage" object, which follows on the left or right column.



(c) A Caption D of a "fullpage" object



(d) A Caption E of a "fullpage" object

no information? Is there a difference between this text and some nonsense like "Huardest gefburn"? Kjift – not at all! A blind text like this gives you information about the selected font, how the letters are written and an impression of the look. This text should contain all letters of the alphabet and it should be written in of the original language. There is no need for special content, but the length of words should match the language.

6.1 Heading on Level 2 (subsection)

Hello, here is some text without a meaning. This text should show what a printed text will look like at this place. If you read this text, you will get no information. Really? Is there no information? Is there a difference between this text and some nonsense like "Huardest gefburn"? Kjift – not at all! A blind text like this gives you information about the selected font, how the letters are written and an impression of the look. This text should contain all letters of the alphabet and it should be written in of the original language. There is no need for special content, but the length of words should match the language.

6.1.1 Heading on Level 3 (subsubsection)

Hello, here is some text without a meaning. This text should show what a printed text will look like at this place. If you read this text, you will get no information. Really? Is there no information? Is there a difference between this text and some nonsense like "Huardest gefburn"? Kjift – not at all! A blind text like this gives you information about the selected font, how the letters are written and an impression of the look. This text should contain all letters of the alphabet and it should be written in of the original language. There is no need for special content, but the length of words should match the language. **Heading on Level 4 (paragraph)** Hello, here is some text without a meaning. This text should show what a printed text will look like at this place. If you read this text, you will get no information. Really? Is there no information? Is there a difference between this text and some nonsense like "Huardest gefburn"? Kjift – not at all! A blind text like this gives you information about the selected font, how the letters are written and an impression of the look. This text should contain all letters of the alphabet and it should be written in of the original language. There is no need for special content, but the length of words should match the language.

7 Lists

7.1 Example for list (itemize)

- First item in a list
- Second item in a list
- Third item in a list
- Fourth item in a list
- Fifth item in a list

7.1.1 Example for list (4*itemize)

- · First item in a list
 - First item in a list
 - * First item in a list
 - · First item in a list
 - · Second item in a list
 - * Second item in a list
 - Second item in a list
- · Second item in a list

7.2 Example for list (enumerate)

- 1. First item in a list
- 2. Second item in a list
- 3. Third item in a list
- 4. Fourth item in a list
- 5. Fifth item in a list

7.2.1 Example for list (4*enumerate)

- 1. First item in a list
 - a) First item in a list
 - i. First item in a list
 - A. First item in a list
 - B. Second item in a list
 - ii. Second item in a list
 - b) Second item in a list
- 2. Second item in a list

7.3 Example for list (description)

- First item in a list
- Second item in a list
- Third item in a list
- Fourth item in a list
- Fifth item in a list

7.3.1 Example for list (4*description)

- First item in a list
 - First item in a list First item in a list First item in a list Second item in a list Second item in a list Second item in a list

Second item in a list

Hello, here is some text without a meaning. This text should show what a printed text will look like at this place. If you read this text, you will get no information. Really? Is there no information? Is there a difference between this text and some nonsense like "Huardest gefburn"? Kjift – not at all! A blind text like this gives you information about the selected font, how the letters are written and an impression of the look. This text should contain all letters of the alphabet and it should be written in of the original language. There is no need for special content, but the length of words should match the language.

This is the second paragraph. Hello, here is some text without a meaning. This text should show what a printed text will look like at this place. If you read this text, you will get no information. Really? Is there no information? Is there a difference between this text and some nonsense like "Huardest gefburn"? Kjift – not at all! A blind text like this gives you information about the selected font, how the letters are written and an impression of the look. This text should contain all letters of the alphabet and it should be written in of the original language. There is no need for special content, but the length of words should match the language.

And after the second paragraph follows the third paragraph. Hello, here is some text without a meaning. This text should show what a printed text will look like at this place. If you read this text, you will get no information. Really? Is there no information? Is there a difference between this text and some nonsense like "Huardest gefburn"? Kjift – not at all! A blind text like this gives you information about the selected font, how the letters are written and an impression of the look. This text should contain all letters of the alphabet and it should be written in of the original language. There is no need for special content, but the length of

words should match the language.

After this fourth paragraph, we start a new paragraph sequence. Hello, here is some text without a meaning. This text should show what a printed text will look like at this place. If you read this text, you will get no information. Really? Is there no information? Is there a difference between this text and some nonsense like "Huardest gefburn"? Kjift – not at all! A blind text like this gives you information about the selected font, how the letters are written and an impression of the look. This text should contain all letters of the alphabet and it should be written in of the original language. There is no need for special content, but the length of words should match the language.

Hello, here is some text without a meaning. This text should show what a printed text will look like at this place. If you read this text, you will get no information. Really? Is there no information? Is there a difference between this text and some nonsense like "Huardest gefburn"? Kjift – not at all! A blind text like this gives you information about the selected font, how the letters are written and an impression of the look. This text should contain all letters of the alphabet and it should be written in of the original language. There is no need for special content, but the length of words should match the language.

Hello, here is some text without a meaning. This text should show what a printed text will look like at this place. If you read this text, you will get no information. Really? Is there no information? Is there a difference between this text and some nonsense like "Huardest gefburn"? Kjift – not at all! A blind text like this gives you information about the selected font, how the letters are written and an impression of the look. This text should contain all letters of the alphabet and it should be written in of the original language. There is no need for special content, but the length of words should match the language.